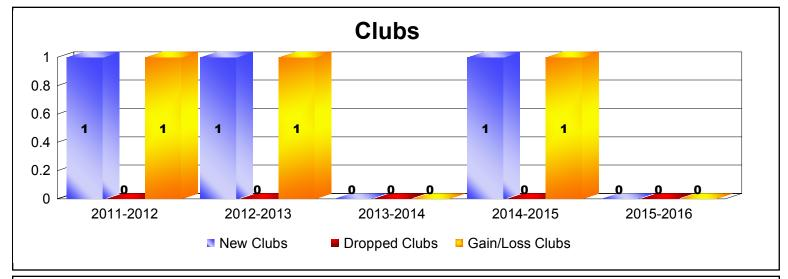
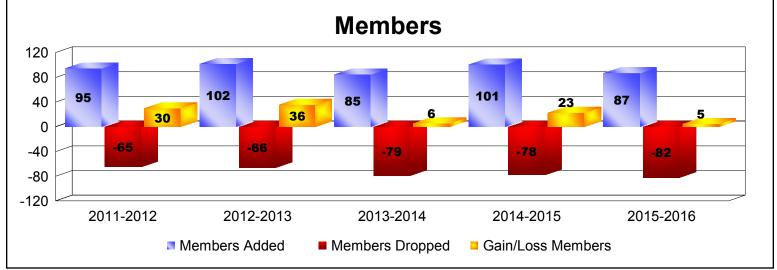
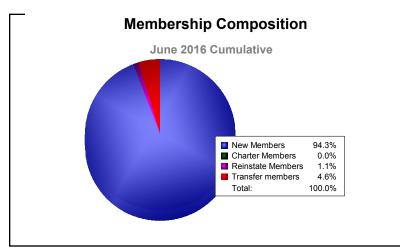
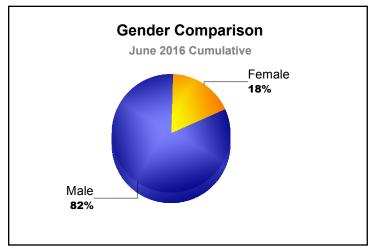
District 1110M As of June 2016 Cumulative

Year	New Clubs	Dropped Clubs	Gain/ Loss Clubs	New Members	Charter Members	Reinstate Members	Transfer Members	Total Member Added	Total Members Dropped	Gain/ Loss Members
2011-2012	1	0	1	71	22	1	1	95	-65	30
2012-2013	1	0	1	75	20	0	7	102	-66	36
2013-2014	0	0	0	82	0	0	3	85	-79	6
2014-2015	1	0	1	75	20	2	4	101	-78	23
2015-2016	0	0	0	82	0	1	4	87	-82	5
Average	1	0	1	77	12	1	4	94	-74	20









MBR0065 Page 1 of 1 9/15/2016 10:42:47AM